PMEX UPDATE





The scrip is trading above its 200DMA. The RSI resides at 55.

	GOLD	RISK	BUY				
1 Ds 569.9 FARCOLD	GOLD		Entry	Stoploss	Take Profit		
******	1,917.95	0.05%	1912 - 1915	1,904.1	1922 - 1930		

The scrip is trading above its 200DMA. The RSI resides at 42.

DREDIT SUIDER 1 OZ PLATINUM SUBJ.C 49722 050000	DI ATINI INA		BUY			
	PLATINUM RISK	100	Entry	Stoploss	Take Profit	
	914.6	-0.02%	910-912	903.71	920 - 925	

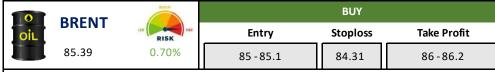
The scrip is trading below its 50DMA. The RSI resides at 44.

	COPPER	LEN RISK NICH	BUY				
			Entry	Stoploss	Take Profit		
	3.72	-0.08%	3.69 - 3.695	3.66	3.74 - 3.76		

The scrip is trading below its 50DMA. The RSI resides at 42.

	DOW	RISK -0.05%	SELL				
	DOW		Entry	Stoploss	Take Profit		
	34,555		34690 - 34655	34,830	34450 - 34400		

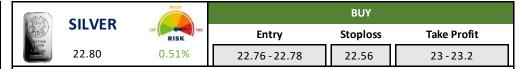
The scrip is trading below its 50DMA. The RSI resides at 38.



The scrip is trading above its 200DMA. The RSI resides at 57

	GAS	HITEM	BUY				
		RISK	Entry	Stoploss	Take Profit		
	2.61	0.97%	2.6 - 2.605	2.56	2.66 - 2.7		

The scrip is trading above its 4-hourly 200MA. The RSI resides at 47



The scrip is trading below its 200DMA. The RSI resides at 39.



The scrip has 50DMA support at 83.15. The RSI stands at 49.

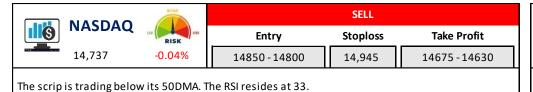
The scrip is trading below its 50DMA. The RSI resides at 32.

	S&P 500	LEN RISK HIGH	SELL				
			Entry	Stoploss	Take Profit		
	4,381	-0.09%	4410 - 4400	4,431	4365 - 4360		

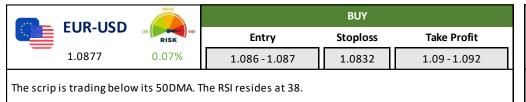
^{*} The risk meter is the graphical representation of the probability of the success of the trading signal.

PMEX UPDATE





	USD-JPY	RISK NEED	BUY					
	ו אנ-ענט		Entry	Stoploss	Take Profit			
	145.50	0.03%	145 - 145.1	144.52	146 - 146.15			



BUY GBP-USD Entry **Stoploss Take Profit** 1.2729 0.00% 1.272 - 1.2725 1.2683 1.276 - 1.277

The scrip is trading below its 50DMA. The RSI resides at 46.

The scrip is trading above its 50DMA. The RSI resides at 63.

Major Headlines

Oil prices climb on expectations of lower OPEC+ exports in Dow futures steady after losing week August

Oil prices rose on Monday as global supply is tightening with lower exports from Saudi Arabia and Russia, offsetting nagging concerns about global demand growth amid high interest rates.Brent climbed 75 cents to \$85.55 a barrel by 0301 GMT, barrel, up 80 cents. see more...

Gold edges higher, copper muted after China cuts rates

Gold prices rose slightly on Monday, steadying after steep losses over the past four weeks as markets awaited more cues on U.S. monetary policy, while copper prices were flat after a Chinese interest rate cut missed expectations. Focus this week is largely on the Jackson Hole Symposium on Thursday see more...

U.S. stock futures were trading slightly higher during Sunday's evening deals, following a weekly decline among benchmark averages as monitored, rising bond yields, and continued economic weakness in China. By 18:55 ET (22:55 GMT), Dow Jones futures were flat, S&P 500 futures added 0.1%, and while U.S. West Texas Intermediate crude was at \$82.05 a Nasdaq 100 futures were up 0.2%. Ahead in the week, investors will be closely monitoring new and. see more...

USD/JPY treads water around 145.40, focus on Jackson Hole GBP/USD expected to maintain the consolidative mood – UOB Symposium

145.40 during the Asian session on Monday. The USD/JPY pair cheers employment and manufacturing survey data. However, changed last Friday (1.2736, -0.09%). There is no clear market participants are currently in search of see more...

EUR/USD faces a solid support around 1.0830 - UOB

UOB Group's Economist Lee Sue Ann and Markets Strategist Quek Ser Leang note further downside in EUR/USD is likely to meet s decent support near 1.0830. EUR dipped briefly to a fresh 6-week low of 1.0843 last Friday before recovering to end the day little changed at 1.0865 (-0.06%). Despite making a fresh low, there is hardly any increase in downward momentum. see more...

GBP/USD is still seen trading within the 1.2640-1.2830 range USD/JPY snaps a two-day losing streak, hovering around for the time being, suggest UOB Group's Economist Lee Sue Ann and Markets Strategist Quek Ser Leang. GBP closed little directional bias and GBP is likely to trade sideways. see more...

^{*} The risk meter is the graphical representation of the probability of the success of the trading signal.

ECONOMIC CALENDAR



Event	Dates	Time	Currency	Importance	Actual	Forecast	Previous
Existing Home Sales (Jul)	22-Aug-23	7:00 PM	USD	High Volatility		4.15M	4.16M
Building Permits	23-Aug-23	5:00 PM	USD	High Volatility		1.442M	1.441M
S&P Global US Services PMI (Aug)	23-Aug-23	6:45 PM	USD	High Volatility		52.3	52.3
New Home Sales (Jul)	23-Aug-23	7:00 PM	USD	High Volatility		706K	697K
Crude Oil Inventories	23-Aug-23	7:30 PM	USD	High Volatility		-2.299M	-5.960M
Core Durable Goods Orders (MoM) (Jul)	24-Aug-23	5:30 PM	USD	High Volatility		0.20%	0.60%
Initial Jobless Claims	24-Aug-23	5:30 PM	USD	High Volatility		240K	239K
Fed Chair Powell Speaks	25-Aug-23	7:05 PM	USD	High Volatility			

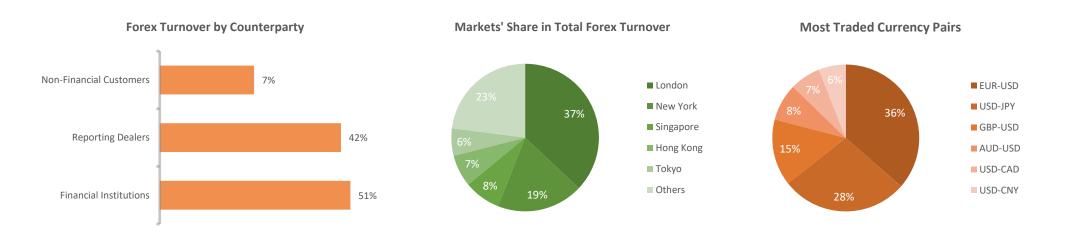
Source: Investing.com

FOREX MARKETS' STATISTICS





Note: This chart shows the normal forex trading times of all the major forex trading centers across the globe in Pakistan Standard Time.



Sources: ACPL Research, Forexmarkethours, Dailyfx, Ig

DISCLAIMER

This report has been prepared by Abbasi and Company (Private) Limited and is provided for information purposes only. Abbasi and Company (Private) Limited (ACPL) is engaged in brokerage business of commodities futures in Pakistan and to provide the trading/ execution facility on Pakistan Mercantile Exchange (PMEX). There is risk of loss in trading in derivatives (futures). The author, directors and other employees of Abbasi and Company (Private) Limited and its affiliates cannot be held responsible for any loss in trading. Futures; futures on margin carries a high level of risk and may not be suitable for all investors. The high degree of leverage can work against the investor/ traders. Before deciding to invest in Commodity derivatives, you should carefully consider your investment objectives, level of experience, and risk appetite. The possibility exists that you could sustain a loss of some or all of your initial investment and therefore you should not invest money that you cannot afford to lose. You should be aware of all the risks associated with futures trading in commodities and other financial products. We take no responsibility for any loss made in investment on any instruments through us. In any event Abbasi and Company (Private) Limited, its affiliates, agents will not be liable to anyone for any loss made or action taken for investment/ trading. Abbasi and Company (Private) Limited, its affiliates, directors and employees cannot be held responsible for any loss in trading due to any problem in connectivity; failure of system; technical problem in the software or any other reason whatever.

All the reports/ recommendations/ trading calls/ opinions are advisory in nature and contains the opinions of the author, which are not to be construed as investment advices. The author, directors and other employees of Abbasi and Company (Private) Limited and its affiliates cannot be held responsible for the accuracy of the information presented herein or for the results of the positions taken based on the opinion

Derivatives trading involve substantial risk. The valuation of the underlying may fluctuate, and as a result, clients may lose their entire original investment. In no event should the content of this research report be construed as an express or an implied promise, guarantee or implication by, or from, Abbasi and Company (Private) Limited that you will profit or that losses can, or will be, limited in any manner whatsoever. Past results are no indication of future performance. The information provided in this report is intended solely for informative purposes and is obtained from sources believed to be reliable. Information is in no way guaranteed. No guarantee of any kind is implied or possible where projections of future conditions are attempted. Investments in securities market are subject to market risks, read all the related documents carefully before investing.

All rights reserved by Abbasi and Company (Private) Limited. This report or any portion hereof may not be reproduced, distributed, or published by any person for any purpose whatsoever. Nor can it be sent to a third party without prior consent of Abbasi and Company (Private) Limited. Action could be taken for unauthorized reproduction, distribution, or publication.

The research analyst, primarily involved in the preparation of this report, certifies that (1) the views expressed in this report accurately reflect his/her personal views about the subject commodity/index /currency pair and (2) no part of his/her compensation was, is or will be directly or indirectly related to the specific recommendations or views expressed in this report.

DISCLOSURE

Following exchange rates are used to convert investment and profit values:

- USD/PKR: 296.3
- JPY/PKR: 2.02

To arrive at our Target Price, Abbasi & Company (Private) Limited uses following methods:

- Technical Analysis
- Fundamental Analysis

Furthermore, profit and returns are inclusive of all expenses including PMEX Fee, ACPL Fee & Sales Tax

RESEARCH DISSEMINATION POLICY

Abbasi & Company (Private) Limited endeavors to make all reasonable efforts to disseminate research to all eligible clients in a timely manner through either physical or electronic distribution such as email, fax mail etc. Nevertheless, all clients may not receive the material at the same time.

PREPARED BY

Haroon Abdul Razzaq Phone: (+92) 42 38302028 Ext: 116

Email: haroon@abbasiandcompany.com

RESEARCH DEPARTMENT

6 - Shadman, Lahore Phone: (+92) 42 38302028; Ext: 116, 117 Email: research@abbasiandcompany.com web: www.abbasiandcompany.com

HEAD OFFICE

6 - Shadman, Lahore Phone: (+92) 42 38302028 Email: support@abbasiandcompany.com web: www.abbasiandcompany.com